# FDI Vordental Daily fdi C 18 HONG KONG 2012 OF 18 H

YOUR fdi ANNUAL WORLD DENTAL CONGRESS NEWSPAPER Friday & Saturday, 31 Aug-1 Sep 2012

## Turkish Dental Association invites dental professionals to 101<sup>st</sup> FDI AWDC

s decided at an FDI conference in Lisbon in March, the next FDI Annual World Dental Congress will take place in Turkey for the first time. In anticipation of the event, which will be hosted by the Turkish Dental Association (TDB) in Istanbul next year, TDB President Prof. Taner Yücel invited dental professionals to attend the 2013 congress at a lunch yesterday at this year's meeting in Hong Kong.

Alluding to the city's unique geography and history, the event's theme will be "Bridging continents for global oral health". Yücel said that he and his organisation are looking forward to bringing dentists from five continents together in the city of Istanbul for the first time.

"Hosting the annual meeting in Istanbul is like winning the dental Olympics and offers similar added value. A widely publicised international event, held under the auspices of the President of the Republic of Turkey, provides an ideal opportunity to raise awareness among members of the public about the importance of oral health," he said. "We hope that the 2013 Annual World Dental Congress will also have a posi-

Next year's meeting to be held in Istanbul



Vice-Consul Mustafa Ünal addressing participants of the FDI 2013 lunch on Thursday. In the background TDB president Prof. Taner Yücel and FDI president Dr Orlando Monteiro da Silva (from left to right).

tive impact on government decisions in the field of public dental oral health."

According to the 2010 survey analysis published by the Turkish

Ministry of Health, 85 per cent of young people in Turkey aged between six and 19 are affected by dental caries. The organisation also found that as many as 74 per cent of those aged between 15 and 19 and

96 per cent of those between 30 and 34 are affected by periodontal disease.

In addition to benefits to oral health, the TDB believes that organ-

ising the FDI congress will be a significantly positive step towards international recognition of the country.

The organisation currently represents about 22,000 Turkish dentists. It has been a member of the FDI World Dental Federation for 24 years. Since the year 1992, it has been organising dental congresses throughout Turkey, including its own national dental congress, which brings together between 2,000 and 2,500 dentists every year.

Its 2013 congress, held in partnership with the FDI, will take place at the Istanbul Convention and Exhibition Centre from 28 to 31 August.

With regard to the dental industry, more than 50 dental manufacturers are located in Turkey and dental products from over 300 companies are available on the market. The country's dental equipment and material sector has an estimated value of US\$150 million.

According to the ministry, the sector's growth rate has increased in recent years from an estimated 3 per cent in 2009 to an estimated 10 per cent in 2011.

## The first review-driven health care community in Asia

CompareClinic.com presents a whole new way of connecting patients to clinics



ompare Clinic is a reviewdriven community that aims to help people connect with trusted medical specialists, both locally and overseas. Recently Dental Tribune interviewed co-founders Henrik Petersen and Virginia Chan about the concept of Compare Clinic and its benefit to the dental community.

I How does *CompareClinic.com* facilitate communication between patients, dentists and manufacturers using Web 2.0 technology?

Henrik Petersen: Using Web 2.0 technology, Compare Clinic facilitates three-way communication between dental manufacturers, dental surgeons and patients, and helps people make informed decisions about dental and medical treatments. The ultimate goal of Compare Clinic is to connect patients with trusted dental professionals. To this end, our community also helps dental clinics reach out to more patients and build a trustworthy reputation.

Medical tourism is on the rise in Asia, according to Reuters. It is esti-

mated that it will reach over one million by end of this year. In the past, medical tourists came primarily from the US and Europe looking for cheaper treatment alternatives owing to high costs in their home countries or a lack of dental insurance. In recent years, affluent Asians have become the driving force behind the advanced medical centres in Korea, Singapore, Thailand, the Philippines and India. It is common for people to live in different places throughout their lifetime and consequently they will seek dental and medical treatment in an environment that is entirely new to them. Compare Clinic will be able to connect patients around the world to quality dental treatment.

**Virginia Chan:** Being a practice management consultant, I understand many dental clinics are looking for a cost-effective way to market

page 2 🕍







## Raising awareness of oral health in China

n this series of reports in Worldental Daily, FDI and Unilever have sought to highlight the achievements of their landmark Live.Learn.Laugh. partnership. The partners said that they are looking forward to reporting to delegates at FDI Istanbul 2013 on further progress around the globe and demonstrating once again the partnership's role in achieving their joint vision of improving people's lives through better oral health.

In Dalian, China, Unilever's Zhong Hua brand and the Chinese Stomatological Association are currently working together with central and local government to improve oral health care standards in young mothers and their children by integrating oral health into the standard maternal and child health care system. Oral disease in young children in China is a common problem, with half of children enrolled in kindergarten showing signs of tooth decay. Recent studies have found the prevalence of caries in three-year-olds

LLL partnership targets mothers with young children



I Dental assistants demonstrating effective oral hygiene measures on a model to a Chinese mother.

in Beijing to be 50.1 per cent, whilst the prevalence in five-year-olds is 73.3 per cent.

The project aims to improve the oral health of 700 children by raising awareness of oral health problems among mothers with young children through oral health education, increasing the proportion of mothers who brush their teeth twice a day with fluoride toothpaste, and increasing the proportion of mothers who practise healthy feeding habits and take responsibility for the oral hygiene of their children, thus reducing the incidence of caries in young children. The project uses a dental pass to promote regular visits to the dentist and teach young mothers that oral health is as important as general health in bringing up a healthy, happy child.

Please remember to visit the Live.Learn.Laugh. partnership stand to find out more about the exciting oral health-improvement projects taking place around the world.

tdi⊊ ∢ page 1

their clinics, and fill their appointment schedule. Three areas are important for generating new patients and maintaining excellent patient management: (a) a cost-effective and targeted channel for connecting with new and potential patients directly; (b) keeping and retaining your patients with excellent service and clinical work; (c) building your clinic's reputation by encouraging patients to be your advocate and to refer others to your clinic. A healthy clinic should have 80 per cent retained and referral patients. By using Compare Clinic, we

facilitate these three areas and connect patients directly with dental clinics with a free clinic profile.

As I have worked in the field of health care for the past 12 years, friends all over the world ask me where to go for dental or medical treatment. People may not know what the best treatment options are and which clinics can they trust. This is even more difficult as people become increasingly mobile, living and travelling around the world. Everyone wants to have a reliable source of reference, as health is of very high priority. In the past, we had to go through different forums. **Compare**Clinic

Now people can simply use CompareClinic.com for the information they need from three different angles.

#### I What inspired you to start Compare Clinic?

Henrik Petersen: I am foreign to Singapore and it was not easy to find out where to go for medical and dental treatment. I used to browse different web forums and research papers to look for the best treatment and identify the best service provider. There were mainly web directories of clinics but not much information of actual patient experience. Once I was sitting at Starbucks with Virginia, and we were discussing it would be nice to be able to go to one place, you can get information for the latest treatment options, from clinical aspects and patients' peer-review, and be connected with the right clinics directly. My technology background and Virginia's industry experience made it an easy choice to launch. We are launching now in Hong Kong and Singapore, and will soon be ready to expand to other countries in the Asia Pacific region.

#### I How can dentists and dental manufacturers benefit from Compare

Virginia Chan: Our public promotion will start from October 2012. To benefit from it, any clinic or dental facility can visit CompareClinic.com to receive a free basic profile, with the option of upgrading to a premium account, which will allow them to showcase their services and engage with our users. For manufacturers, they can contact us at enquiry@CompareClinic.com for discussing how to become a more integrated part of our community.

#### I Thank you very much for the inter-



## **Pacific Dental** Conference

March 7-9, 2013 Vancouver, BC













- Over 100 speakers and 150 open sessions and hands-on courses to choose from, as well as the Live Dentistry Stage in the Exhibit Hall Enjoy the largest two day dental tradeshow in Canada featuring all the newest equipment and products at over 500 exhibitor booths in the spacious PDC Exhibit Hall
- Lunches and Exhibit Hall Receptions included in the registration fee
- Online hotel reservations now available
- Shopping, hotels, restaurants and breath-taking Stanley Park are all within blocks of the spectacular Vancouver Convention Centre Excellent Spring skiing and snowboarding on local mountains or drive the scenic Sea to Sky Highway to Whistler/Blackcomb

Conference

Easy online registration opens October 15th, 2012 at ... www.pdconf.com

## fdi worldental daily

**About the Publisher** 

WDD is published by the FDI World Dental Federation in partnership with Dental Tribune International GmbH (DTI).



#### **FDI World Dental Federation**

Tour de Cointrin, Avenue Louis Casai 84, Case Postale 3, 1216 Cointrin – Genève Switzerland

Phone: +41 22 560 81 50 Fax: +41 22 560 81 40

E-mail: media@fdiworldental.org Web site: www.fdiworldental.org

**Managing Editor: Editorial Assistance: Product Manager:** Photographer: Designer: **Executive Producer:** 

FDI Communications Manager: Christopher M. Simpson Daniel Zimmermann Claudia Duschek Bernhard Moldenhauer Wallace Chan

> Franziska Dachsel Gernot Meyer

dti Dental Tribune Internation

#### **Dental Tribune**

International GmbH Holbeinstraße 29 04229 Leipzig, Germany

Phone: +49 341 48474-302 Fax: +49 341 48474-173 info@dental-tribune.com E-mail: Web: www.dental-tribune.com

FDI Worldental Daily appears during the FDI Annual World Dental Congress in Hong Kong, 29 August–1 September 2012. The newspaper and all articles and illustrations therein are protected by copyright. Any utilisation without prior consent from the editor or publisher is inadmissible and liable to prosecution. The FDI or DTI will not be liable for any damages of any kind or loss of profits that might arise from information found in this publication, regardless of whether the FDI or DTI has been advised of the possibility of such damages. While all attempts have been made to ensure the accuracy of the provided information, neither FDI nor DTI can be held responsible for





## An action document for global oral health

embers of the Vision 2020 Task Force yesterday released a new report that discusses oral health problems and ways to address the crisis on a global scale for the first time. The document, available as a download from the FDI's website, recommends expanding the role of existing oral health care professionals and access to care, among other measures, in order to improve oral health worldwide by 2020.

Members of the task force present included FDI President Dr Orlando Monteiro da Silva, Task Force chair Dr Michael Click, USA, and the Dean of the Peking University School of Stom-

## Oral health in the PRC

Ministry of Health official visited FDI congress



I Dr Lingzhi Kong

n a special session held yesterday, Dr Lingzhi Kong, Deputy Director-General of the PRC's Center for Disease Control and Prevention, discussed her country's latest strategies to improve oral health.

Kong stated that treatment is still significantly lacking owing to insufficient resources and inadequate capacity in primary health care. To improve the situation, therefore, the PRC government is seeking to improve access to oral care by increasing dental care services in primary health care centres throughout the country by 2015. Efforts to improve oral health education and promotion in schools will be strengthened as well, she explained.

In recent years, the ministry has increased funding for dental health care services and launched a number of oral health campaigns, like the Healthy Teeth, Happy Family healthpromotion project in 2011. The PRC has also celebrated National Teeth Day in September for the last 24 years.

Kong said that a next National Oral Health Survey will probably be conducted in 2015. According to the latest evaluation, dental caries was observed to be highly prevalent in all age groups, particularly in young children and the elderly. Only between 22 and 35 per cent of people were found to be brushing their teeth at least twice a day.

"Vision 2020" report released at FDI congress

atology Dr Tao Xu. In total, eight people have worked on the project.

"Our mandate was to identify the main challenges to expanding access to oral health care at a time when it is more urgent than ever," Xu told members of the press. "This report represents a call to action to ensure that oral health priorities receive sufficient attention and resources to combat the spread of oral disease."

Stanley Bergman, CEO of Henry Schein, a company that also participated in the drafting of the document, remarked that although accomplishing the goal of 2020 will be a huge

challenge, the blueprint will set an unprecedented example for private – public partnerships in tackling health problems.

According to Da Silva, oral diseases, including tooth decay, periodontal disease and oral cancer, affect large parts of populations worldwide. "We must act now if we hope to deal with the crisis by 2020," he said.









You are a professional who wants only the best for your patients and staff. That is why you insist on the NOMAD® Handheld X-ray system. No other X-ray system offers the quality, safety and value of NOMAD. More than 30 independent evaluations and thirdparty studies have concluded that NOMAD Handheld X-ray systems are both safe and effective.

Why settle for less?

Come see the Aribex NOMAD at booth #E13 (TWL Dental / EagerTech)

www.aribex.com





## The surveillance of patients is a dentist's duty

Prof. Newell Johnson

ral cancer poses a continuing challenge for dental practitioners worldwide. Worldental Daily had the opportunity to speak with congress presenter Prof. Newell Johnson from Griffith University's **School of Dentistry and Oral Health** in Southport, Australia, about the disease and new methods of identification and treatment.

I Worldental Daily: Oral cancer figures seem to be increasing worldwide, despite awareness campaigns run by dental organisations like the An interview with Prof. Newell Johnson, Australia

FDI. Are we in danger of losing the battle against the disease?

Prof. Newell Johnson: There is some good news. In countries that have long had the reputation of having very high rates of oral cancer, such as parts of France, India and Sri Lanka, the rates of alcohol and tobaccorelated oral cancer are indeed falling. The same is true of the US, much of Western Europe, and Australia. Here rates are falling from a lower base. In those countries or populations with traditionally very high rates, however, hundreds of thousands still die of oral cancer every year. In parts of Eastern Europe and the former Soviet republics, rates of these cancers are rising, we think, because of still high tobacco use, abuse of alcohol and a poor diet.

The other piece of bad news is that the incidence of cancers of the oropharynx (as opposed to the lip and in the mouth itself) is also increasing

I HPV has been identified as a growing risk factor for oral cancer. What

part does the sexual transmission of the virus play in the development of the disease compared with more commonly known factors like smoking or drinking?

Certain types of the human papillomavirus are indeed strongly associated with cancers of the upper aerodigestive tract, particularly of the tonsils and base of the tongue, rather than survival rates/treatment outcomes are better than for most other head and neck cancers.

For the past decade, there have been extensive immunisation programmes against these particular papillomaviruses delivered to girls in many countries. These are intended to prevent cancer of the uterine cervix plays an important part in the spread and return of oral cancer.

#### I What are your views on this research and what are other promising therapeutic approaches?

There are very many biochemical/molecular pathways involved in cell division, maturation, migration and metastasis, and death within tissues. Many are targets of investigation and manipulation. Some will prove irrelevant—or at best epiphenomena.

#### "In South Asia, and emigrant communities therefrom, potentially malignant oral disorders are common..."

in the mouth itself. These are the same viruses that we know cause cancers of the uterine cervix, penis and anus. It is generally thought that sexual transmission is involved. The evidence is largely circumstantial; that is, these cancers are more likely among younger adults, and there are associations with the number of sexual partners.

Fortunately—if that is an appropriate word—these cancers are more sensitive to radiotherapy, and the

in later life. It will be very interesting to observe, in another 20 years or so, whether this has had an impact on upper aero-digestive tract cancers too. Fortunately, we are beginning to see boys now included in the immunisation programmes in some countries.

#### I Some forms of oral cancer have a patient survival rate of only 50 per cent. What makes it so difficult to achieve a more successful therapeutic out-

The average survival at five years after diagnosis of oral cancer has hovered around 40 to 50 per cent for decades in most countries. In the high-volume specialised treatment centres, patients are indeed doing better, in terms of long-term survival and quality of life/minimisation of disability and side-effects. The major reasons that we are not doing even better is because so many cases are diagnosed and treated so late, and/or patients have severe co-morbidities such as diseases of the cardiovascular system or cancers at other sites.

#### I Dentists can play a vital role in the identification of early signs of oral cancer. Is the profession sufficiently prepared for this role?

Well, of course one cannot generalise. Many dentists and other members of the oral health team carry out excellent surveillance of each patient. This is indeed our duty. It might be called "opportunistic screening". Many national dental associations, and the FDI, vigorously promote such behaviour. There are many excellent training programmes for the detection of patients and lesions at risk. This should go hand in hand with support from dentists for tobacco prevention/cessation, moderation of alcohol consumption, promotion of healthy diets and good hygiene (oral and sexual) for all their clients.

On the other hand, the prevalence of potentially malignant disorders, and certainly of overt oral cancer, is low in many countries, so maintaining a high level of awareness and interest among general practitioners is difficult. Some are discouraged because cancer screening may not be a remunerable activity.

In South Asia, and emigrant communities therefrom, potentially malignant oral disorders are common, and we have much activity with the professions and the public in these parts of the world. Recently, a study published in the Cancer Research journal has proposed a method of treatment by blocking a protein that Interference with some will also affect normal tissues, especially if they represent exaggeration of pathways that are part of normal cellular controls.

An attraction of this particular work is that it seeks to understand pathways critical to stem cellsthose cells that provide the basis for continued cell renewal. At the moment, the observations on this pathway in human cancers have been explored in experimental animals. It is some way from human treatment trials, though there are many human studies of other putative biological treatments for oral and other cancers. In principle, this is the way forward.

#### I There are a number of oral cancerscreening systems available on the market but their penetration is still very low. Why is this technology not yet part of dental practice?

For cancers, and for potentially malignant disorders, in the mouth itself, direct visual inspection and palpation, followed by referral or biopsy, is the best approach. Adjunctive screening tests have not been demonstrated to have utility beyond this and commercialisation can be counterproductive.

#### I You have already mentioned genetics. What role will it play in the evaluation of oral cancer in the future?

Well cancer is, of course, a genetic disease. There is a small component of inherited genetic susceptibility, but nothing as important as with breast cancer, for example. There is a large component of acquired genetic abnormality, which is being gradually unravelled. So genetic testing is of increasing importance, perhaps for susceptibility, more so for early changes in the tissue during carcinogenesis, the latter perhaps detectable in saliva or blood too.

However, every cancer is a unique biological event in an unique individual. Detecting the spectrum of genetic abnormalities in the individual patient, and targeting these with particular designer drugs, or gene therapy or immunotherapy is exciting: we are in the era of personalised medicine.

Extensive surgery, radiotherapy and chemotherapy have not brought the improved outcomes we so desperately need. For the afflicted, the future will be individualised biotherapies. For the world, the future must be primary prevention.

I Thank you very much for this inter-



Our editors select the best articles and videos from around the world for you every week. Create your personal edition in your preferred language.

ipad.dental-tribune.com

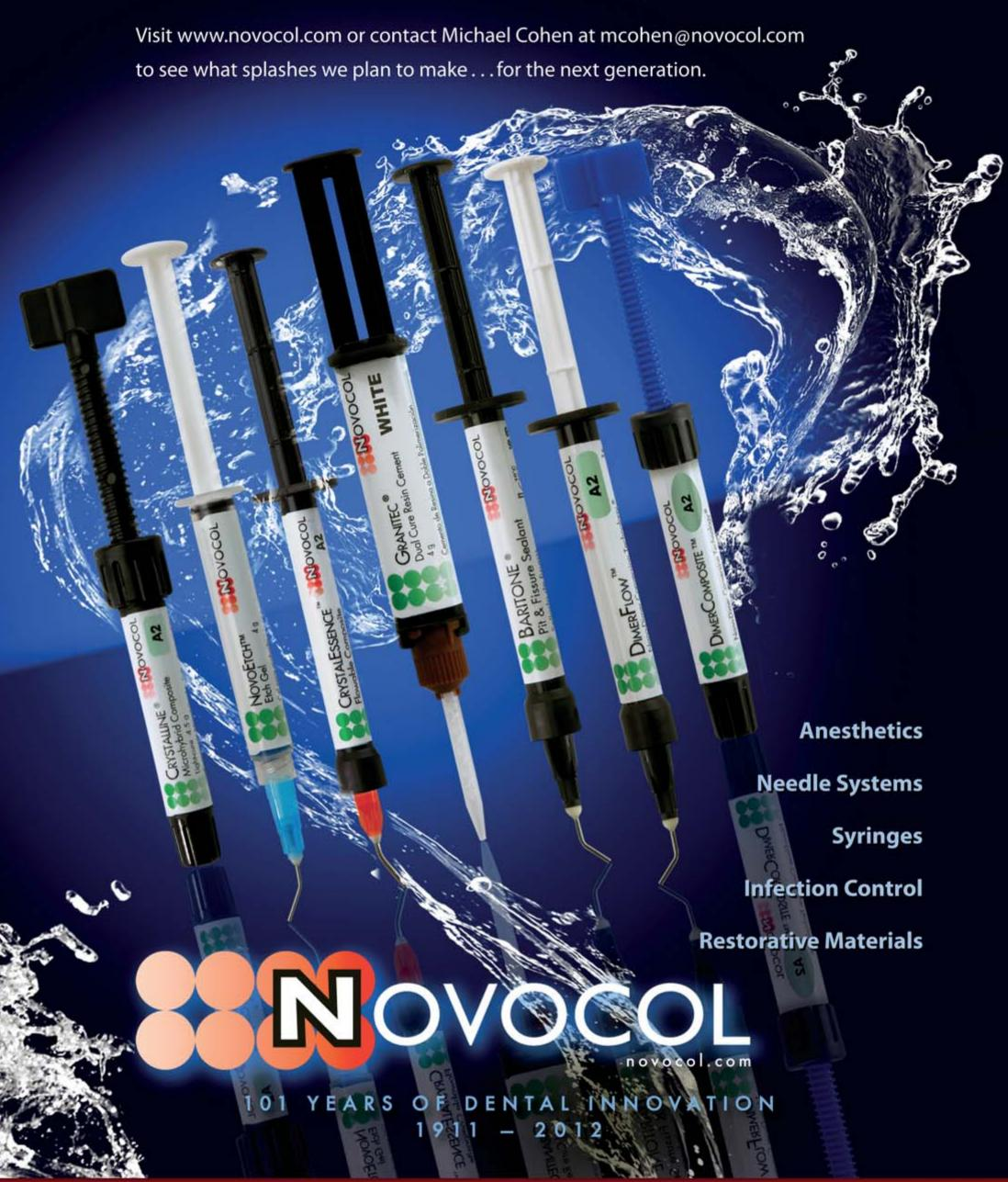


DENTAL TRIBUNE

— The World's Dental Newspaper —

## Innovation for the Next Generation...

For more than a century, our combined experience and innovative thinking has set new standards in the quality products you demand. Novocol continues to set the pace for innovation in dental anesthesia, pain control, and now, restorative materials.





#### **POSICAINE**

I With Posicaine, the Canadian company, Novocol, presents a local dental anaesthesia that can be used in both routine (Posicaine 200, Articaine with Epinephrine 1:200,000) and complex procedures (Posicaine 100, Articaine with Epinephrine 1:100,000) when improved visualization of the surgical field is needed. According to Novocol, its formula offers predictable anaesthesia of



60 minutes for infiltration injections and 120 minutes for nerve blocks.

Posicaine does not contain methylparaben or latex in order to avoid aller-

gic responses from patients that are sensitive to these compounds. Dental clinicians benefit from the neutral Mylar label color-coded glass cartridges by minimizing the risk of wounds in case of cartridge breakage during use.

Additionally, the glass cartridges are siliconised to allow for smoother injections. Novocol manufactures its product in Canada according to the highest quality and safety standards. Lot and Expiration dates are imprinted on the case label, as well as the box and cartridge label. Both formulas are available in terminally sterilized boxes of 50 cartridges

**NOVOCOL, CANADA** www.novocol.com Booth Eo<sub>2</sub>/o<sub>4</sub>

## **NOMAD** Handheld X-ray

I When US manufacturer Aribex introduced the first handheld dental X-ray system in 2005, the aim was to create an inherently safe X-ray device that could be held during radiograph exposure. Two models exist that are available to clinicians around the world (varies by jurisdiction).

NOMAD Dental weighs 4 kg and features a pistol-grip design, with rechargeable NiCd battery. It generates sharp, clear images with digital sensors, conventional film, or phosphor plate systems.



The next generation NOMAD Pro, available since 2008, weighs only 2.5 kg and has a rechargeable Li-poly battery in the handle. It also features a full-colour LCD user interface, preset exposure settings, and additional time-saving features in a sleek design. Each model is capable of taking hundreds of diagnostic-quality radiographs with a single charge.

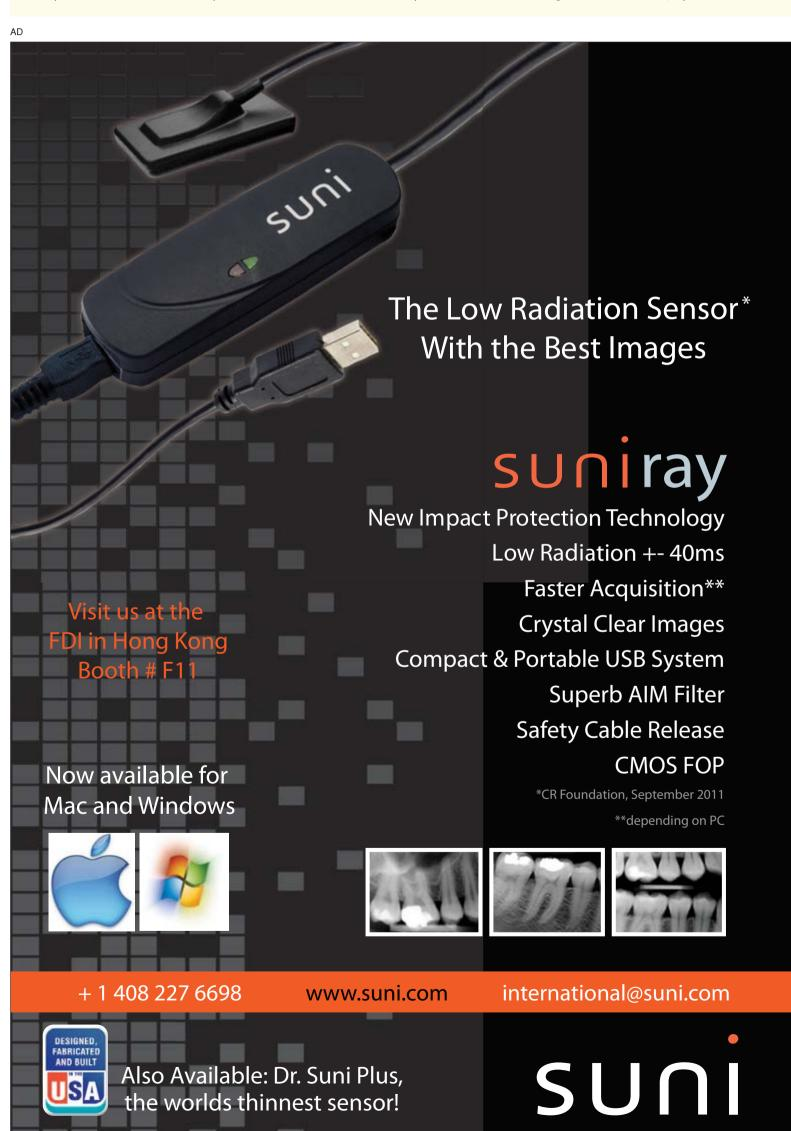
According to Aribex, the NOMAD allows the operator to remain chairside with the patient during radiography. With the handheld X-ray system, not only can the operator stay in the room, they can also reassure anxious patients (including children). This makes the device a first choice for the treatment of special needs or sedated patients. It also shortens procedure time and reduces mistakes and retakes, the company

More than 30 independent evaluations and scientific studies have concluded the Aribex systems are both effective and safe -made possible by patented shielding on the X-ray source and the leaded acrylic backscatter shield on the collimator cone, which protects the operator from reflected radiation.

"The NOMAD has forever changed the way that dental radiography is performed," said Dr Clark Turner, Aribex founder and CEO. "With over 10,000 units now currently in use, it has become a staple in dental operatories everywhere."

ARIBEX, USA www.aribex.com

**TWL DENTAL** Booth E13





## Behind every successful implantologist is an Implantmed



With the new Implantmed you perform implant procedures with maximum precision. The unit is easy to operate and guarantees longer working without fatigue — thanks to the **lightweight**, yet **powerful motor** and the ergonomically-shaped contra-angle handpiece. And the integrated **thread cutter** function helps you with especially hard bone.







#### **Whitefox**

I Satelec's Cone Beam **Computed Tomography** system WhiteFox allows practitioners to choose between five fields of view (from Ø200 X 170 mm to Ø60 X 60 mm) for minimised patient exposure to radiation. Owing to the Housefield units calibration, a fea-



ture previously used primarily in medical CT imaging, the device is said to provide higher quality images as well as precise measurements of tissue density.

Both the primary reconstruction FDK algorithm and visualization software

have been developed in-house and therefore conform perfectly to the WhiteFox scanner which results in images of outstanding and a software easier to handle for DMF radiology and surgery, the company said.

According to Acteon, Whitefox currently offers the most complete and precise diagnostics in fields like cephalometry, orthodontics and

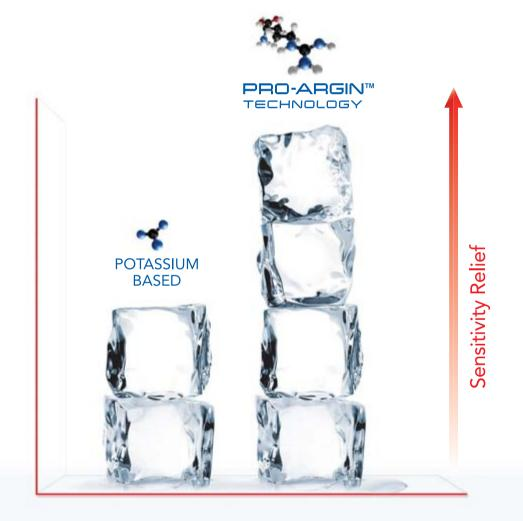
gnathology, endodontics, TMJ analysis, implantology planning, as well as oral and maxillofacial surgery. The system includes the WhiteFox scanner and workstation with "inclusive" software.

**SATELEC-ACTEON, FRANCE** www.acteongroup.com

www.whitefox-conebeam.com Booth L16/M17

AD

### SUPERIOR TECHNOLOGY MEANS 2 TIMES THE SENSITIVITY RELIEF<sup>1</sup>



Results from an 8-week, examiner-blind, parallel-group study of 118 subjects comparing a Colgate® Sensitive Pro-Relief™ regimen and a potassium-based regimen, both consisting of a toothpaste, mouthwash, and toothbrush, at 2 weeks.

For your patients with hypersensitivity, recommend the Colgate<sup>®</sup> Sensitive Pro-Relief<sup>™</sup> at-home regimen, clinically proven to deliver 2 TIMES the sensitivity relief vs a potassium-based regimen after 2 weeks.<sup>1</sup>



YOUR PARTNER IN ORAL HEALTH



Scientific Work Cited: 1. Data on file; Colgate-Palmolive, December 2011. Publication in progress.

www.colgateprofessional.com

### **Straumann Bone Level Implants**

I The Straumann Dental Implant System includes the new generation Bone Level Implant which is now available all over Asia, including China, Taiwan and Japan. According to the company, these new implants, developed in close collaboration with internationally renowned experts and confirmed through clinical studies, combine new and innovative concepts with well-documented design elements to provide dental professionals with aesthetic flexibility.



Bone Level Implants feature Straumann's novel Bone Control Design, a concept which follows the five fundamental biological principles to optimise bone preservation and stabilising soft tissue. While the SLActive implant surface offers unparalleled implant surface osteoconductivity, the conical implant-abutment connection provides a strong and tight joint in all cases of loading. In addition, the biomechanical design of the implant and thread optimises the transmission of the chewing forces to the bone, provide high primary stability and make the basis for crestal bone preservation, Straumann said.



The biological distance is respected by the horizontal distance between the microgap and the bone. Moreover, the transition of the rough to the smooth surface is optimally positioned at the level of the crestal bone to provide the maximum surface for osseointegration and soft tissue growth.

The Straumann Bone Level Implant is available in three endosteal diameters and four lengths and comes with a comprehensive prosthetic portfolio. According to the company, they can be placed with the same surgical kit and procedure as the other implants in the company's current range, thus providing even greater flexibility, broader treatment options and higher reliability.

INSTITUTE STRAUMANN, **SWITZERLAND** www.straumann.com Booth Mo2/No5

### **ZIRCONOMER**

I This new product tries to raise the bar for restorative glass ionomers by outperforming conventional materials in stress bearing posterior restorations with notably higher compressive strength (more than 340 MPa in 24 hours), very low creep and dimensional stability for long-lasting performance. Specially micronised zirconia fillers were included in the glass compo-

nent of ZIRCONOMER with the aim to reinforce the structural integrity of the restoration and impart superior mechanical properties for the restoration of posterior load bearing areas, where amalgam is commonly used.

The combination of outstanding strength, durability and sustained fluoride protection makes ZIRCONOMER

suitable for the restoration of Class I and II cavities, repair of fractured amalgam, as well as in providing a strong base under amalgam and composite restorations. It can also be used for all classes of cavities where radiopacity is a required, as well as the build-up of a structural core and on root surfaces where overdentures are placed. Long-term temporary replacement for cusps,



minimal intervention treatment and ART techniques are other fields of application, the company said.

ZIRCONOMER is available in a set with 12 g powder and 5 ml liquid.

SHOFU INC., SINGAPORE www.shofu.com.sg Booth B12/C13

ΑD

### Worldleading instruments

I For more than four decades, Abrasive Technology has been recognised as one of the world's leading manufacturers of superabrasive grinding wheels and tools but perhaps nothing defines the company's commitment to precision more than its dental products —most notably its Two Striper diamond dental instruments. In fact, the company says to have taken extra steps to ensure that these products are not only safer, but better balanced and easier to use.



AT's founders developed a unique diamond bonding process called P.B.S. that makes it possible to manufacture grinding tools that are superior to other products on the market, the company said. The process is said to increase productivity and part consistency simply because it will last longer, cut faster, run cooler and load less.

According to the company, the process is one of the most effective and innovative bonding processes in the industry. It's a science that the company said to have helped to transform itself—and a craft that it's working every day to perfect.

Through continuous innovation, product development and enhancement, Abrasive Technology aims to meet the most demanding specifications and solve the most challenging applications. From disks and trimming wheels to instruments and files, its dental products epitomise high quality, attention to detail and superior craftsmanship and makes them a number one choice in the industry.

For more information about the company's line of products, FDI visitors are invited to a Dental Tribune Study Club Symposia session at booth K30 inside the exhibition hall.

ABRASIVE TECHNOLOGY, USA www.abrasive-tech.com
Booth K31

## Scaling has never been so relaxing and easy



