ral ME IM

# DENTAL TRIBUNE

The World's Dental Newspaper · U.S. Edition

MARCH 2013 — Vol. 8, No. 3 www.dental-tribune.com

### IMPLANT TRIBUNE

## IMPLANT PRODUCTS LINE AISLES IN CHICAGO

Lots of implants-related companies at Chicago Midwinter Dental Meeting.





### ENDO TRIBUNE

### BIOCERAMIC NANOTECHNOLOGY

Dr. Allen Ali Nasseh announces advancements at Chicago meeting.

► page C1




### HYGIENE TRIBUNE

## CROSS CODING FOR PATIENTS' HEALTH

Learn cross coding, and make a big difference in your patients' lives.

► page D1



# Ancient teeth bacteria track disease evolution

'Modern mouth basically exists in permanent disease state'

NA preserved in calcified bacteria on the teeth of ancient human skeletons has shed light on the health consequences of the evolving diet and behavior from the Stone Age to the modern day.

The ancient genetic record reveals the negative changes in oral bacteria brought about by the dietary shifts as humans became farmers, and later with the introduction of food manufacturing in the Industrial Revolution.

An international team, led by the University of Adelaide's Centre for Ancient DNA (ACAD) in Australia, where the research was performed, published the results in Nature Genetics in February. Other team members include the Department of Archaeology at the University of Aberdeen and the Wellcome Trust Sanger Institute in Cambridge, United Kingdom.

"This is the first record of how our evolution over the last 7,500 years has impacted the bacteria we carry with us, and the important health consequences," said study leader professor Alan Cooper, ACAD director. "Oral bacteria in modern man are markedly less diverse than historic populations, and this is thought to contribute to chronic oral and other disease in post-industrial lifestyles."

The researchers extracted DNA from tartar (calcified dental plaque) from 34 prehistoric northern European human

skeletons and traced changes in the nature of oral bacteria from the last huntergatherers, through the first farmers to the Bronze Age and Medieval times.

Dental plaque represents the only easily accessible source of preserved human bacteria," said lead author Dr. Christina Adler, who conducted the research as a PhD student at the University of Adelaide and is now at the University of Sydney. "Genetic analysis of plaque can create a powerful new record of dietary impacts, health changes and oral pathogen genomic evolution, deep into the past," she said.

Cooper said, "The composition of oral bacteria changed markedly with the introduction of farming, and again around 150 years ago. With the introduction of processed sugar and flour in the Industrial Revolution, we can see a dramatically decreased diversity in our oral bacteria, allowing domination by caries-causing strains. The modern mouth basically exists in a permanent disease state."

Cooper has been working on the project for the past 17 years with archaeologist and co-leader Keith Dobney, a professor at the University of Aberdeen. Dobney said, "I had shown tartar deposits commonly found on ancient teeth were dense masses of solid calcified bacteria and

► ANCIENT, page A3



The Thomas P. Hinman Dental Meeting embarks on the 'Next 100 Years' in Atlanta, March 21–23, at the Georgia World Congress Center. The 101st Hinman features: more than 65 dental experts; more than 220 courses and hands-on workshops; all-day educational tracks for dentists, dental hygienists, assistants and office staff; and nearly 400 companies in the exhibit hall. Photo/Provided by Georgia World Congress Center

► See pages A4–A5

### FROM THE EIC

**A2** 

• Dental Tribune Editor in Chief reflects on major conferences and the retirement of an industry icon

### MEETINGS A4-A5

- The Thomas P. Hinman Dental Meeting kicks off its second century with the timeless and the cutting edge
- Hinman Dental Meeting features more than 220 courses, with more than 60 of them hands-on
- Registration is open for the largest dental event in North America: The Greater New York Dental Meeting

### INDUSTRY NEWS A6-A9

- Visit the BIOLASE showcase at dental shows this spring, including the Hinman Dental Meeting
- DENTSPLY Tulsa Dental Specialties endodontic rotary file system refined with its PROTAPER NEXT system
- Four core outcomes are needed to create an online 'ecosystem' that helps you find, attract and keep patients
- Expert Dental CE: xpAPce now has a pronounceable name to make it easier to refer to its expert line-up of courses
- Universal composite described as being free of 'aggravating techniques'

OTS TASAQ 981819 O.J. OTAL San Antonio, TX 9851# iimrəq

Tribune America 116 West 23rd Street Suite #500 New York, N.Y. 10011



Big meetings — and a big name in dentistry

By David L. Hoexter, DMD, FACD, FICD, **Editor in Chief** 

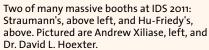
I enjoy attending and speaking at dental conferences as often as my schedule allows. The big, international events are especially enjoyable, because of the broadened perspectives gained by being able to interact directly with fellow professionals from across the globe and seeing firsthand some of the latest techniques and technologies in action, perhaps long before they're com-

tional Dental Show held in Colgne, Germany, every other year, I'd strongly encourage you to plan on getting to it at least once. I've been able to attend a number of times over the years, and have always felt the effort delivered a strong return on investment.

world. More than 120,000 people representing all sectors of the dental field attend. Besides the most innovative, newest products, the standard and the durable are all on display in a touchable, congenial environment. It is always held in Cologne, and this year it's the week of March 12 through 16. Probably a bit too late now to make a last-minute decision to attend this year but I'd encourage you to pencil in the next one two years from now. The booths in the exhibit area are the largest, tallest and most

tune of attending many times is the Chicago Dental Society Midwinter Meeting, just held in late February. The Chicago Midwinter is preceded by the Oral Health America Gala, a major fund-raising event that supports Oral Health America's efforts to improve access to oral health care and educa-

straumann



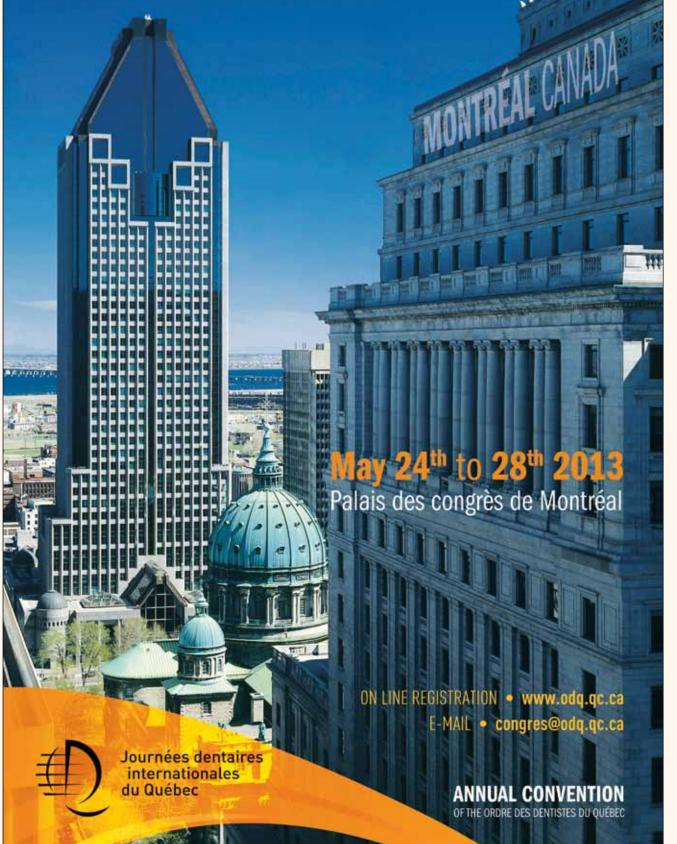
Photos/Provided by Dr. David L. Hoexter





Dr. Tony Volpe at the 2012 Oral Health America Gala checks out the Vespa raffle prize.

Many of you may not realize that this year's Chicago Midwinter and the Oral Health America Gala carried some extra meaning because they mark the retirement of an esteemed colleague, Dr. Tony Volpe, from his position with Colgate-Palmolive Co., a Diamond-level sponsor of the gala. Tony most recently has been serving as vice president of clinical dental research and scientific affairs at the Colgate-Palmol ive Technology Center in Piscataway, N.J. He has been a powerful, positive force for our profession for more than 50 years, earning many international honors - as well as the American Dental Association Distinguished Service Award in 2004. I'm hoping Tony remains active in the profession, continuing with his many other interests, roles and responsibilities; and I look forward to spending time with him at many meetings and conferences to come.



## DENTAL TRIBUNE

#### **PUBLISHER & CHAIRMAN**

Torsten Oemus t.oemus@dental-tribune.com

### CHIEF OPERATING OFFICER

Eric Seid e.seid@dental-tribune.com

### **GROUP EDITOR**

Robin Goodman r.qoodman@dental-tribune.com

### **EDITOR IN CHIEF DENTAL TRIBUNE**

Dr. David L. Hoexter feedback@dental-tribune.com

### MANAGING EDITOR U.S. AND CANADA EDITIONS

Robert Selleck r.selleck@dental-tribune.com

### MANAGING EDITOR

Fred Michmershuizen

f.michmershuizen@dental-tribune.com

#### MANAGING EDITOR

Sierra Rendon s.rendon@dental-tribune.com

### MANAGING EDITOR SHOW DAILIES

Kristine Colker k.colker@dental-tribune.com

### PRODUCT/ACCOUNT MANAGER

m.zimmerman@dental-tribune.com

### PRODUCT/ACCOUNT MANAGER

Charles Serra c.serra@dental-tribune.com

Anna Kataoka-Wlodarczyk a.wlodarczyk@dental-tribune.com

### **EDUCATION DIRECTOR**

Christiane Ferret c.ferret@dtstudyclub.com

### ACCOUNTING COORDINATOR

Nirmala Singh n.singh@dental-tribune.com

Tribune America, LLC 116 West 23rd St., Ste. #500 New York, N.Y. 10011 (212) 244-7181

Published by Tribune America © 2013 Tribune America, LLC All rights reserved.

Dental Tribune strives to maintain the utmost accuracy in its news and clinical reports. If you find a factual error or content that requires clarification, please contact Managing Editor Robert Selleck at r.selleck@

Dental Tribune cannot assume responsibility for the validity of product claims or for typographical errors. The publisher also does not assume responsibility for product names or statements made by advertisers. Opinions expressed by authors are their own and may not reflect those of Tribune America

### **EDITORIAL BOARD**

Dr. Joel Berg

Dr. L. Stephen Buchanan Dr. Arnaldo Castellucci

Dr. Gorden Christensen

Dr. Rella Christensen

Dr. William Dickerson Hugh Doherty

Dr. James Doundoulakis

Dr. David Garber Dr. Fay Goldstep

Dr. Howard Glazer

Dr. Harold Heymann Dr. Karl Leinfelder

Dr. Roger Levin

Dr. Carl E. Misch Dr. Dan Nathanson

Dr. Chester Redhead

Dr. Irwin Smigel Dr. Jon Suzuki

Dr. Dennis Tartakow

Dr. Dan Ward

### Tell us what you think!

Do you have general comments or criticism you would like to share? Is there a articles about in Dental Tribune? Let us know by e-mailing feedback@dentaltribune.com. We look forward to hearing from you! If you would like to make any change to your subscription (name, address or to opt out) please send us an e-mail at database@dental-tribune.com and be sure to include which publication you are referring to. Also, please note that subscription changes can take up to six weeks to process.

### ◆ANCIENT, page A1

food, but couldn't identify the species of bacteria. Ancient DNA was the obvious

**NEWS** 

The team was not able to sufficiently control background levels of bacterial contamination until 2007, when ACAD's ultra-clean laboratories and strict decontamination and authentication protocols became available.

Researchers worked with a team of dentists at the University of Adelaide's School of Dentistry to establish a picture of microbial diversity in modern-day mouths and the relationship between bacteria in plaque and calculus.

Adler wrote,. "One common cause of gum disease, porphyromonas gingivalis, had been suggested to lie behind recent rises in heart disease. However, we were able to show it had not increased in prevalence over the past 7,000 years, sug-



Teeth of late Iron Age/Roman adult female, recovered near Cambridge, United Kingdom, show large dental calculus deposits, which researchers describe as the only easily accessible source of preserved human bacteria. Photo/Alan Cooper, University of Adelaide

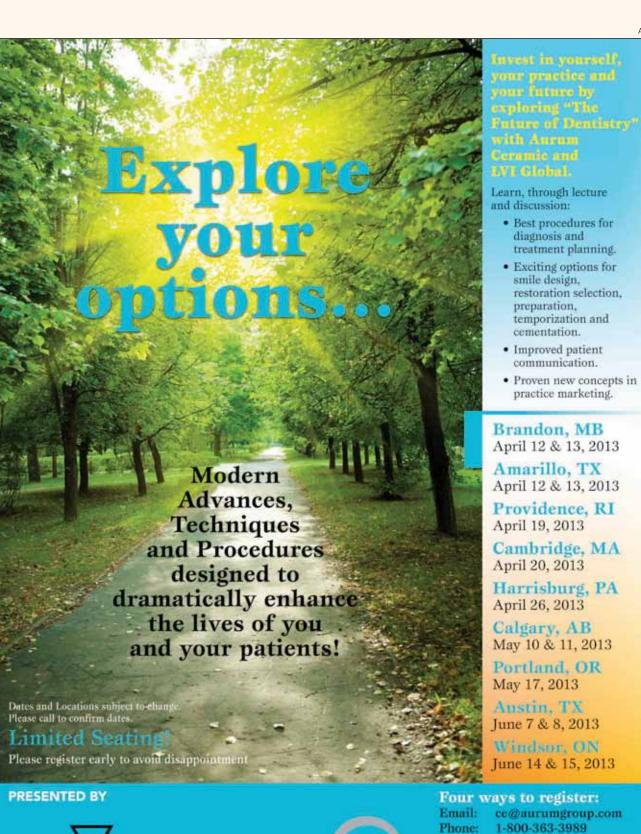
gesting it was not likely to be causative. However, it may contribute to the disease by stimulating a permanent state of in-

The research team is now expanding

its studies through time, and around the world, including other species such as Neanderthals.

(Source: The University of Adelaide)





HAAAH

IVI GLOBAL

ERAMIC®

**DENTAL LABORATORIES** 

Fax:

Mail:

1-888-747-1233

1320 N. Howard

www.aurumgroup.com

Spokane, WA 99201-2412

# Hinman Dental Meeting embarks on 'Next 100 Years'

### Meeting celebrates 101st year with 65+ dental experts, 220+ courses

The Thomas P. Hinman Dental Meeting embarks on the "Next 100 Years" in Atlanta March 21–23 at the Georgia World Congress Center. The 101st Hinman features: more than 65 dental experts; more than 220 courses (including more 60 hands-on workshops); all-day educational tracks for dentists, dental hygienists, assistants and office staff; and nearly 400 companies demonstrating the latest in dentistry prod-

ucts and services in the exhibit hall.

"We are expecting more than 22,000 dentists and dental professionals to join us for the 101st Hinman, where they'll experience the leading dental experts, numerous courses featuring the latest in dentistry, innovative exhibits and our signature social events," said Dr. Brad Greenway, general chairman of the 2013 Hinman Dental Meeting

During the three-day event, the Hinman meeting will offer 60-plus hands-on participation courses, giving dental professionals an opportunity to learn new procedures and fine-tune their skills. Course topics cover a wide range of subjects, such as Botox and dermal fillers, the use of lasers and creating scans with cone-beam imaging. Another highlight is Dr. Pete Dawson and Dr. John Cranham daylong



Expect nearly 400 companies in the exhibit hall; and new this year on the exhibit floor is a vintage car show. Photos/Provided by Thomas P. Hinman Dental Meeting

presentation on Friday, March 22, on timeless principles.


The "Business Office Bonanza" returns this year and offers courses throughout the day on Friday, March 22. Also returning for a fourth year is the "Prevention Convention," which provides courses for the entire dental team on Thursday, March 21, and Friday, March 22. New this year is the "Clinical Team Conference," with courses designed for dentists and staff, on Friday, March 22.

In addition, Hinman will feature nearly 400 companies showcasing new technology, equipment, products and services for the entire dental staff. New this year on the exhibit floor is a vintage car show that includes the personal classic cars owned by several Hinman members.

Other meeting highlights include:

- Thursday's keynote session, featuring Jack Hanna of "Jack Hanna's Animal Adventure" TV show.
- A special prize program that includes vintage-inspired jewelry, a Hinman treasure quest, gas cards, Delta Air Lines tickets, two resort vacations and more.
- The "Dental Student Networking Event & Reception," Friday at 4 p.m., with opportunities to discuss topics not learned in school.
- Two Hinman signature parties the "Dentist Reception" and "Auxiliary Reception" held on Friday night in the Omni Hotel

Interested attendees can find detailed information about the 2013 meeting online at *www.hinman.org*. Attendees who do not register online prior to the meeting can register on site at the meeting beginning Wednesday, March 21, at 1 p.m.



(Source: Hinman Dental Meeting)

Dental Tribune U.S. Edition | March 2013

MEETINGS

# Meeting has timeless yet cutting-edge courses

The Thomas P. Hinman Dental Meeting, March 21-23, in Atlanta, features more than 220 courses — more than 60 of them hands-on. Topics range from "timeless principles" to a first-time-offered course on Botox and dermal fillers.

### New program highlights

Dr. Peter Dawson, known worldwide for contributions in the field of occlusion and restorative dentistry, returns with Dr. John Cranham, clinical director of The Dawson Academy, to provide the six-hour course, "Timeless Principles in Restorative Dentistry." Offered on Friday, March 22, at 8:30 a.m., the course provides essential principles to transform the general practice into one that is thriving with elective esthetic and ad-

vanced restorative cases.

In Hinman's first Botox and dermal filler training course, conducted by Dr. Louis Malcmacher and the American Academy of Facial Esthetics, attendees will learn patient assessment, best treatment techniques, safety/risk issues and how to incorporating treatment into your practice. The two-day course includes hands-on training with live patients.

In addition, Hinman has incorporated a number of new interactive programs and special courses. Among them are:

• 1-on-1 at the 101st Hinman — In this special hour Thursday afternoon, attendees will have the opportunity to spend one-onone time with top clinicians to ask questions, discuss case studies and learn information not shared in their lectures.

• Interactive Panel Discussion — This fast-paced interactive course, "Stay Out of Jail: How to Navigate Dentistry's 'Danger Zones'," is led by Dr. Charles Blair and a panel with Joseph Jordan and Dr. Roy Shelburne. The Friday, March 22, course uses keypads for audience interaction..

• Clinical Team Conference — All-day doctor and staff tracks run from 9:30 a.m. to 4 p.m., Friday, March 22. The doctor track includes "Smile Analysis and Esthetic Contouring Prior to Bleaching," with Dr. Van Haywood and "A Snapshot of Clinically Useful Pharmacology," with Dr. Harold Crossley. The staff track includes "Clinical Tips and Techniques!" with Dr. Wayne Kerr and "The Four S's of Optimal Aging: Sex, Sleep, Stress and Social Networks," with Dr. Barbara Steinberg. Both tracks wrap up

with "Using Glass Ionomers Successfully," led by Dr. Randy Huffines.

• Social Media Bootcamp — On Saturday, March 23, attendees can dive into the social media game with a hands-on lab. Laci Phillips leads the session from 8:30 to 11:30 a.m.

• Cosmetic/Restorative New Product Launches — Tricia Osuna will share with attendees cutting-edge information on products launched since last year's Hinman. The course will be held on Saturday, March 23, from 9:30 a.m. to 12:30 p.m.

• TMJ Participation Course — Dr. John Droter leads "CT/MRI Scans of the TMJ: How to Read, Interpret and Utilize Modern Imaging Techniques," Saturday, March 23, 9:30 a.m. to 12:30 p.m.

(Source: Hinman Dental Meeting)

# Registration open for 2013 Greater New York Dental Meeting

Final attendance for the 88th annual Greater New York Dental Meeting came in at 53,481, of which 18,305 were dentists representing all 50 states and 130 countries. The meeting is the largest dental meeting in the United States.

The meeting opened in the Jacob K. Javits Convention Center four weeks after Superstorm Sandy cut a path of destruction across the U.S. Eastern Seaboard.

The Javits Center experienced extensive flooding on its lower level, but an around-the-clock effort had it open in time for the meeting. The GNYDM was packed with its usual vast array of the latest in technologies, resources, products — and an extensive agenda of educational opportunities.

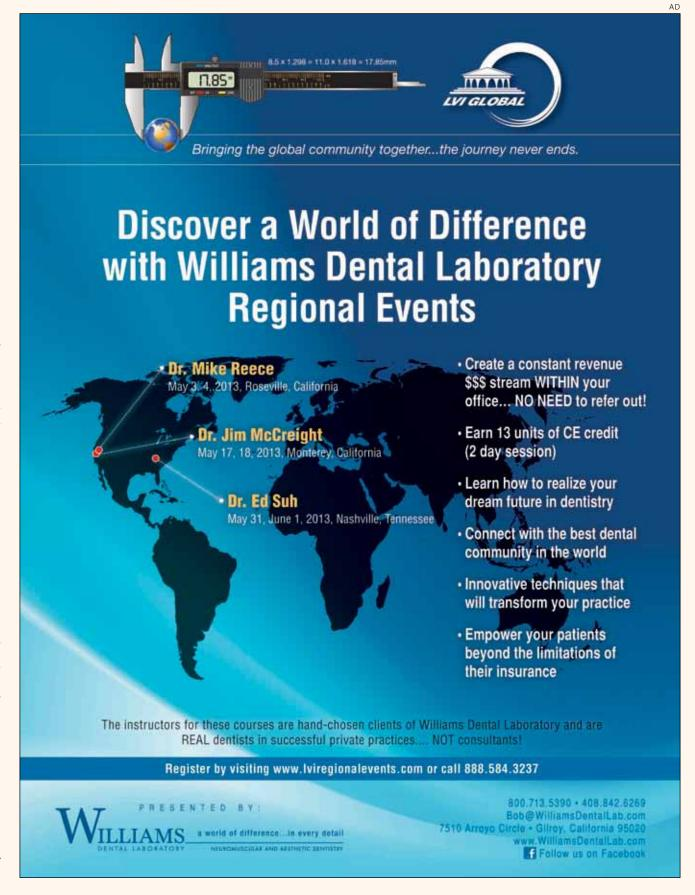
Meeting organizers report that the reaction from attendees, exhibitors and sponsors was unanimous: Not only were the exhibit floor, clinicians and networking events well received, but sales opportunities were described as being unprecedented.

Planning is under way for the 2013 meeting, Nov. 29 through Dec. 4 (scientific meeting) and Dec. 1 through Dec. 4 (exhibit hall). The GNYDM is sponsored by the New York County Dental Society and Second District Dental Society.

The high-energy event, which never has a pre-registration fee, draws top dental professionals with an expansive exhibit hall and more than 300 educational courses, including full-day and half-day seminars, essays, hands-on workshops and a live, 430-seat, high-tech patient demonstration area.

Free registration is now open for 2013 at www.gnydm.com.

(Source: Greater New York Dental Meeting)



# High-tech tools on display

## BIOLASE hands-on showcase includes all-new laser and imaging systems

BIOLASE, a leading dental laser manufacturer and distributor — and distributor of NewTom and 3Shape TRI-OS technologies in North America — will showcase its full line of award-winning laser

HINMAN BOOTH NO. 1455

systems, 3-D cone-beam devices and digital intraoral scanning technology at all major and regional 2013 trade events, including the Thomas P. Hinman Dental Meeting in late March.

The company will feature its line of laser and imaging technologies with functioning equipment to allow hands-on demonstrations and discussion of the full range of applications. "We are proud to present our award-winning systems at the Hinman Dental Meeting and beyond," said John Bernhard, director of marketing at BIOLASE. "They represent the collective efforts of multiple teams, and they are being shared in an environment where dental professionals can spend time with these ground-breaking technologies to gain an understanding of their applications in the dental clinic."

## EPIC diode lasers packed with category-exclusive features

New to the Hinman Dental Meeting this year is the EPIC Total Diode Solution, the newest laser from BIOLASE. It's described as being packed with one category-exclusive feature after another, setting a new standard in diode laser performance and value. A graphical touchscreen gives dentists fingertip access to as many as 20 common soft-tissue procedure presets — plus 20-minute full-mouth whitening and FDAcleared temporary pain relief. Additionally, EPIC can be a financial boon for many practices because of its integrated, FDA-cleared protocols for laser hygiene and perio as an adjunct to scaling and root planning. Plus, a new Comfort-Pulse setting reduces pulse length to as little as one ten-millionth of a second to avoid heat build-up at the surgical site — for fast tissue cutting with less patient discomfort.

### 3Shape TRIOS digital scanner, full range of WaterLase all-tissue lasers

Another addition is the 3Shape TRIOS digital intraoral scanner system.

The TRIOS digital solution, which includes a hand-held scanner, operator's control cart and intuitive software, provides faster impression taking, improved accuracy and clinical results, reduced need for retakes and less adjustment and grinding. TRIOS' unique features include: spray-free scanning; high accuracy optimized for an extensive range of indications; clinical scan validation; online communication with the dental lab; and intuitive Smart-Touch user interfacing.

Other products available include WaterLase iPlus, WaterLase MDX and WaterLase MD Turbo, the company's full range of all-tissue laser devices. WaterLase iPlus represents a pinnacle of 20 years of research to improve cutting speed to match that of a high-speed drill, with a fraction of the discomfort and ancillary challenges a dental drill creates, such as microfactures, smear layer and more.

The WaterLase MDX and WaterLase MD Turbo are described as being ideal for practices seeking a basic, lower-cost entry point for all-tissue laser dentistry. "Although the WaterLase MD

The BIOLASE pavilion, right, will be at all major dental shows this spring. It offers hands-on demonstrations of the company's awardwinning laser systems, 3-D cone-beam devices and digital intraoral scanning technology.

Photos/Provided by BIOLASE

A highlight, below, is the all-new laser system EPIC Total Diode Solution, the newest laser from BIOLASE.

platform was first released in 2004, there have been many improvements and refinements, including a more flexible fiber, faster-cutting handpieces and many other important provements," said Dmitri Boutoussov, BIOLASE chief technology officer and longtime head of the

 $company \'s\ innovative\ R\&D\ department.$ 



Finally, BIOLASE now offers NewTom Cone-Beam-Computed-Tomography (CBCT) technology. The technology is relatively new to dentistry and is a more compact version of standard medical CT imaging that uses a cone-shaped X-ray beam to obtain a multitude of radiographs that construct digital 3-D models of maxillofacial anatomies.

The NewTom VGi is reported to have the finest image quality of any CBCT system in dentistry, with a minimal dose of radiation to patients. Dentists using the NewTom CBCT technology report increased treatment-plan acceptance, improved diagnostic capabilities and other advantages.

### **About BIOLASE**

BIOLASE is a biomedical company that develops, manufactures and markets dental lasers and distributes and markets dental imaging equipment.

The company's laser products incorporate approximately 290 patented and patent-pending technologies that provide biological treatment and clinically superior performance with less pain and faster recovery. Its imaging products provide cutting-edge technology at competitive prices to deliver the best results for dentists and patients.

BIOLASE's core products include dental laser systems that perform a broad range of procedures (including cosmetic and complex surgical applications) as well as a full line of dental imaging equipment and CAD/CAM systems. BIOLASE has sold more than 21,000 lasers.

Other products under development address ophthalmology and other medical and consumer markets.

(Source: BIOLASE)





The WaterLase MDX and WaterLase MD Turbo are described as being ideal for practices seeking a basic, lower-cost entry point for all-tissue laser dentistry.



The NewTom VGi is reported to have the finest image quality of any CBCT system in dentistry, with a minimal dose of radiation to patients.

# Endodontic rotary file system refined

HINMAN BOOTH NO. 1227

DENTSPLY Tulsa Dental Specialties introduces the PROTAPER NEXT system



DENTSPLY Tulsa Dental Specialties has introduced its newest innovation and an expansion of its world renowned endodontic file system.

PROTAPER NEXT is the same variable taper design found in the original ProTaper that clinicians have turned to for more than a decade, but refined to improve performance.

PROTAPER NEXT features: patented M-Wire® NiTi alloy for increased flexibility and resistance to cyclic fatigue; rectangular cross-section for greater strength; and a unique asymmetric rotary (AR) motion.

PROTAPER NEXT uses the same trusted rotary action as the original ProTaper. What's different is how the file moves down the canal.

The off-center rectangular cross-section of PROTAPER NEXT differs from the center of mass. Only two points of the cross-section touch the canal wall at a time, reducing the torsional stress on the file. The result is a fully tapered and predictable shape achieved with greater procedural effi-

The single-use and pre-sterilized PROTAPER NEXT files also feature shorter handles (11 mm) and are available in 21-, 25- and 31-mm lengths.

Four sizes of color-coded and precision-matched absorbent points, guttapercha points and obturators fit all PROTAPER NEXT prepared canals. Together they represent the PROTAPER NEXT system-

based approach to root canal therapy. For more information about the latest endodontic innovation from DENTSPLY Tulsa Dental Specialties, visit www. tulsadental specialties. com/protapernext. aspx or call (800) 662-1202.

### About DENTSPLY Tulsa Dental Specialties

DENTSPLY Tulsa Dental Specialties describes itself as being the premier producer and marketer of endodontic dental systems in North America. It is a division of Pennsylvania-based DENTSPLY, a leading developer, manufacturer and marketer of products for the dental market

For details, visit www. tulsadentalspecialties.com

or call (800) 662-1202. DENTSPLY International is a leading manufacturer of dental and other healthcare products. The company believes it is the world's largest manufacturer of professional dental products.

For more than 110 years, DENTSPLY's commitment to innovation and professional collaboration has enhanced its portfolio of branded consumables and small equipment.

Headquartered in the United States, the company has global operations with sales in more than 120 countries. Visit www. DENTSPLY.com to learn more about DENTSPLY and its products.

(Source: DENTSPLY)

AD

# Saves Dollars. Makes Sense.



NOMAD PRO

### Handheld X-ray System

NOMAD Pro offers the highest level of safety, convenience, and quality for dental practices.

NOMAD Pro provides hundreds of images from one battery charge, and goes easily from operatory to operatory, in or out of the office.

The operator stays with the patient through the entire procedure, greatly increasing office workflow and efficiency.



ARIBEX
For more information:

1-866-340-5522 www.aribex.com

**Hinman Dental Meeting Booth #923** 

# Use an online 'ecosystem' to find, attract and keep patients

The digital age is completely changing the way dental practices and patients interact. The days of low-tech marketing efforts are long gone.

The need for personal contact from a patient's perspective has been rendered less important with the advent of digital communications, as patients increasingly state they prefer the convenience of online, on-demand information. Interestingly, 93 percent of

patients find it more convenient to find answers online compared with calling the office.

**BOOTH** 

Patients have embraced the digital age, and practices must adjust to their patients' preferences and be where their

patients are —online. A digital strategy focused directly on patient engagement is now imperative to grow and maintain a long-term, sustainable practice

There are four key outcomes that drive a sound patient-engagement strategy. Each of the outcomes is interrelated and work in concert to position a dental practice for sustained growth and stability.

### New patient acquisition

The first step in acquiring new patients is making them aware of your practice. Be where your prospective patients are — online. This includes an optimized website, having an established presence in the social media world, and the ability



A digital patient communication system offers a secure site with a comprehensive list of online services, such as automated reminders, automated calling, invoice review and online payment.

Photo/Provided by Sesame Communications

to be present on search results. The next step is being chosen.

An optimized website is the cornerstone of a successful patient engagement strategy. Achieve this by building your site based on patient behavior and ensuring that it can be easily found by prospective patients within your region. This includes content, design and search engine optimization.

### **Practice loyalty**

While finding prospective patients helps offset attrition, it's always easier to keep a patient than acquire a new one. To effectively manage a dental practice for profitability it is imperative that you retain relationships with existing patients. Gain practice loyalty by responding to patient preferences.

A digital patient communication system offers a secure site that offers a comprehensive list of online services such as automated reminders, automated calling, invoice review and online payment. This part of your strategy seeks to deepen the relationship with patients while reducing administrative burden on office staff. Practice loyalty can also be defined as patient engagement, which speaks to interacting with current patients in their arena.

Your patients are avid social media users, and having a strong presence on these platforms promotes interaction and builds stronger relationships.

### Increased treatment plan adoption

This same portal also provides a new level of education and understanding for your patients. It lets patients review advanced treatment plans and helps them articulate the benefits of the procedure recommendations. Suddenly the dental practice is transformed from the role of

sesame



# The joy of a full schedule

### Sesame Patient Login

Practices who use Sesame Patient Login automated reminders experience nearly 23% fewer no-shows over the first 36 months. Cut your no-show rate, increase collections, and regain valuable administrative time with the automated communications of Sesame Patient Login.









Reduce no-shows today!
866 489 7778
solutions@sesamecommunications.com

Colonide & 2013 Season Colonian Intelligence Inc. All ogitto inscribed. The Season Colonian Inc. All ogitto inscribed. The Season Colonian Inc. All ogitto inscribed in Season Colonian Inc.

► ECOSYSTEM, page A9

# Expert Dental CE: New name with the same expert courses

Among latest additions to course lineup: 'Smile Design for Anterior Esthetics and Laminate Veneer Preparations'

All would agree that Expert Dental CE (www.expertdentalce.com) is easier to say and remember than the mouthful: xpAPce. "While we liked the notion that xpAPce was not pronounceable," says xpAPce Co-Founder Alan A. Winter, "and people did remember that it was something like \*&#@?%, they could never quite get it right. We were lucky enough to get the domain name that reflects our original name and mission, so from now on, we will function under Expert Dental CE while retaining the original corporate name that no one needs to say."

Additional upcoming courses will soon be available in oral pathology with Dr. Jon Svirsky, oral medicine with Dr. Jeff Burgess, prosthetics with Dr. Charles Goodacre and Dr. Bruce Valuari, periodontics and implant surgery with Dr. Federico Brugnami. Drs. Peter Cathro and Geoffrey Heithersay will provide courses on instrumentation

and treating resorptions — additions to xpAPce's comprehensive endodontic module.

xpAPce's new price schedule and annual subscription makes courses more attractive than ever.

### Smile-design course added

Another highlight: Dr. Graz Giglio, president of the N.Y. Academy of Prosthodontists, delivers two programs on "Smile Design for Anterior Esthetics and Laminate Veneer Preparations."

The eLearning takes place in a unique format: an online dental community. Dental professionals can earn C.E. credit, visit vendors at their leisure, view new products, download PDFs, contact a sales rep, attend a meeting and more.

Visit the Education and Vendor Hall for a list of scholars and courses — and to see the vendors that have booths inside the community.

For information about becoming a





Dr. Graz Giglio

Reflecting a new name, www. expertdentalce.com points to www.xpapce.com. Find C.E. courses, new products, expert speakers such as Dr. Graz Giglio, above, and a community of dental professionals. Photos/Provided by xpAPce

vendor, contact <code>info@xpsquared.com</code>. For a snapshot of both of the organization's websites, visit <code>www.xpsquared.com</code>, where all courses and vendors are listed

Courses also are available live and on demand on the Dental Tribune Study Club website, www.dtstudyclub.com

(Source: xpAPce)



DENTSPLY Caulk says TPH Spectra doesn't require the 'techniques' typically needed to overcome handling obstacles

Dentsply Caulk has introduced TPH Spectra™ Universal Composite, which according to the company provides clinicians with their preferred composite handling — without the "aggravating

techniques" required to overcome handling obstacles associated with many composites.

Whether practitioners prefer spreadable or packable handling, Dentsply Caulk reports that TPH Spectra has handling preference covered with TPH Spectra LV (Low Viscosity) and HV (High Viscosity).

The new shading system for TPH Spectra provides seven VITA-based shades that cover the entire VITA shade system

This reduction in shades allows practices to carry fewer inventories in the office and enables practitioners to be confident that the chameleon shading ability of the composite will blend the

material into the surrounding tooth structure, making the restoration indistinguishable from the tooth, according to the company.

To learn more about new TPH Spectra, visit www.tphspectra.com or contact (800) 532-2855.

(Source: Dentsply Caulk)

### **▼**ECOSYSTEM, page A8

service provider to trusted advisor — it's this latter role that helps patients make the decision to invest in their oral health and enrich their lives.

### Referral acceleration

Patient referrals are, for many practices, one of the most important new patient drivers. In a recent Sesame survey, an astounding 41.4 percent of patient referrals from surveyed practices came from friends and family members

The continued success of your prac-

tice requires happy patients who refer their friends and family. While the first step is to encourage patients to tell their friends and family, one of the best ways to drive more referrals is to make the process easier and more consistent for your patients through their online portal. Social media outlets also serve as a platform to encourage referrals. They provide a window to express their satisfaction, recommend the practice to their online "friends" and complete the patient acquisition circle.

The benefits of implementing an online automated patient communications system include improved practice efficiency, effectiveness, quality of patient experience, and ultimately practice production, collections and profitability.

These benefits drive the key outcomes that define a successful patient engagement strategy. Automation delivers more consistent patient compliance and a more predictable schedule and production for the practice. And patients prefer it: 74 percent of patients said having anytime online access to information makes them more likely to stay with a practice.

Sesame Communications provides

a complete digital solution that works across all four key outcomes and positions your dental practice for sustained growth and success. Sesame has created the only cloud-based platform that addresses all areas of patient relationship management. By creating this online "ecosystem" your practice will attract and retain more patients, drive higher treatment plan adoption and reduce the instance of no-show appointments.

Learn more at the Hinman Dental Meeting by stopping by booth No. 1646.

(Source: Sesame Communications)