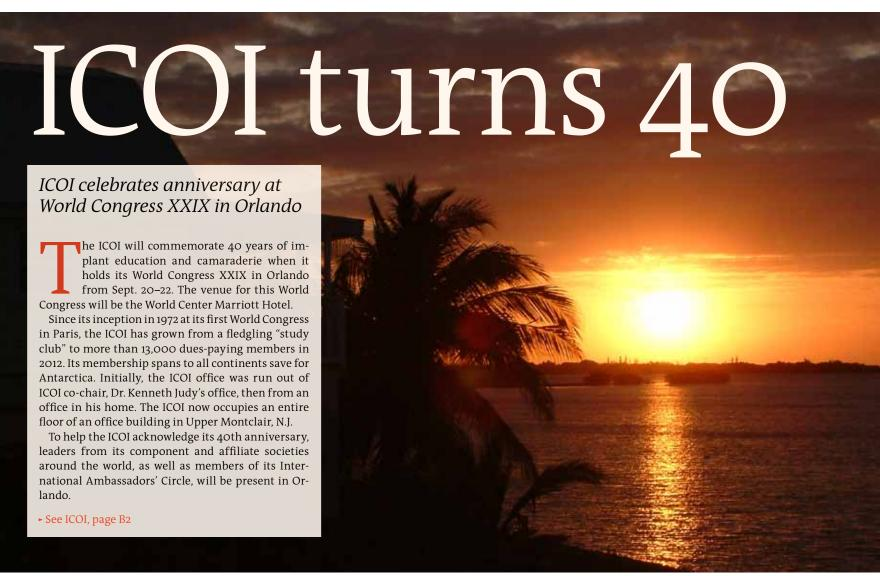
IMPLANT TRIBUNE

 $oldsymbol{-}$ The World's Dental Implant Newspaper \cdot U.S. Edition $\,$ -

JULY 2012 — Vol. 7, No. 7 www.dental-tribune.com



Orlando will be the site of the ICOI's World Congress XXIX from Sept. 20–22. Photo/www.sxc.hu

UCLA School of Dentistry gets \$5M from NIH to train future leaders in oral health research

In recent years, faculty at the UCLA U.S. citizens and permanent residents School of Dentistry has been expanding the traditional boundaries of dentistry through groundbreaking multidisciplinary research that has led to major advances in everything from stem cell science to saliva diagnostics.

Now, a \$5 million grant from the National Institutes of Health's National Institute of Dental and Craniofacial Research will allow the school to continue these pioneering efforts by creating a comprehensive research training pro gram to help cultivate the next generation of dentist-scientists and oral health researchers.

The grant — now in its fourth cycle and third renewal since 1997 - establishes a pipeline that transforms dentists into leaders in science and research who will advance the oral health field and the dental profession. And while prior grant cycles allowed only

to participate in the training programs, the new five-year grant for the first time enables foreign dentists to benefit from the NIH funds.

"This grant renewal is exciting because it allows us to open up the trainee positions to an international pool of dentists," said Dr. David Wong, the school's associate dean of research and the Felix and Mildred Yip Endowed Professor in the division of oral biology and medi-

"This grant echoes the overall culture and environment of the UCLA School of Dentistry, as we are known throughout the world as a leader in academic excellence, and many talented foreign dentists come here to obtain a PhD or do postdoctoral training."

The grant-funded program includes a number of training tracks, including a dentist-scientist program designed for dentists pursuing a doctoral degree who can subsequently go on to postdoctoral work with the intention of becoming research-committed faculty members. Additional tracks are designed for individuals pursuing a PhD or postdoctoral training and focus on grooming future oral health-researchers.

Trainees accepted into the programs will be mentored by current UCLA School of Dentistry faculty members in four areas in which the school has centers of excellence: oral cancer and cancer biology; bone biology and bioengineering; microbiology and immunology; and stem cell and regenerative medicine.

"This grant is an unprecedented opportunity for dentists who have the desire to go on to become researchers and scientists," said Dr. No-Hee Park, dean of the UCLA School of Dentistry. "Some of our past trainees who have come out of previous NIH grants are now full-time

faculty members whose work is impacting the oral health field on a regional, national and even international level."

The UCLA School of Dentistry is dedicated to improving the oral health of the people of California, the nation and the world through its teaching, research, patient care and public service

The school provides education and training programs that develop leaders in dental education, research, the profession and the community; conducts research programs that generate new knowledge, promote oral health and investigate the cause, prevention, diagnosis and treatment of oral disease in an individualized diseaseprevention and management model; and delivers patient-centered oral health care to the community and the state.

(Source: UCLA School of Dentistry)

∢ICOI, Page B1

Dr. John Russo created and prepared the scientific program for the Orlando World Congress. A diversified and international faculty will honor this World Congress, he said.

The complete scientific program is as follows:

Thursday, September 20

Afternoon session host: Dr. John Russo 12:45 to 1 p.m. — Opening comments, Drs. Kenneth Judy, Jon Suzuki and John Russo

1 to 2 p.m. – Dr. Michael Pikos: "Alveolar Ridge Regenerative Strategies – Autogenous Bone vs. Tissue Engineering" 2 to 3 p.m. – Dr. Richard Kraut: "Predictable Horizontal and Vertical Bone

Augmentation of the Alveolar Ridges" 3 to 3:30 p.m. – Break with exhibitors 3:30 p.m. to 4:30 p.m. – Dr. Jon Suzuki: "Clinical Advances in Implant Regeneration Surgery"

4:30 to 5:30 p.m. – Ulrich Hauschild: "The Standardization of Computer-Aided Implantology Process Visualized on Complex Cases"

5:30 to 6:30 p.m. – Dr. Kenneth Hebel: "The Revolutionary Digital Denture: A Game Changer for Implant Dentistry" 6:30 to 8 p.m. – Tabletop and Poster Presentations/Welcome Reception

Friday, Sept. 21

Morning session host: Dr. Thomas Ford 8 to 9 a.m. – Dr. Craig Misch: "Emerging Trends in Methods and Materials for Bone Augmentation"

9 to 10 a.m. – Dr. Edwin McGlumphy: "The Edentulous Maxilla: Questions and Answers to Current Implant Controversies"

10 to 10:30 a.m. — Break with exhibitors 10:30 to 11:30 a.m. — Dr. Robert Marx: "The Effective Use of (rhBMP-2) in Ridge Augmentation Prior to Implant Placement"

11:30 a.m. to 12:30 p.m. – Dr. Bradley McAllister: "Bone Augmentation with Cellular Allograft"

12:30 to 1:30 p.m. – Lunch with exhibitors

Friday, Sept. 21

Afternoon session host: Dr. Thomas Ford

1:30 to 2:30 p.m. – Dr. Carl Misch: "Prosthetic-Related Complications"
2:30 to 3:30 p.m. – Dr. Rick Ferguson: "Bone Grafting – Misconceptions and Strategies for Predictable Success"
3:30 to 4:15 p.m. – Break with exhibitors

4:15 to 5 p.m. – Dr. Shohei Kasugai: "New Approach to Bone Augmentation: Respecting Endogenous Key Players and Providing Space for Regeneration" 5 to 6 p.m. – Dr. John Russo: "Reduce

Complications, Increase Confidence, Achieve Excellence"

7 to 8 p.m. – Awards ceremony

Saturday, Sept. 22

Morning session host: Dr. Rick Ferguson

8 to 9 a.m. – Dr. Bach Le: "Management of the Ailing Implant"

9 to 10 a.m. – Dr. Pablo Galindo Moreno: "Bone Level Stability Around Implants Placed in Pristine and Grafted Areas"

10 to 10:30 a.m. – Break with exhibitors 10:30 to 11:30 a.m. – Dr. Maurice



Dr. Craig Misch. Photos/Provided by ICOI

Salama: "Contemporary Reconstructive Hard- and Soft-Tissue Surgery: Myths, Realities and Future Trend in Dentistry"

11:30 a.m. to 12:30 p.m. – Dr. Jeremy Mao: "Regenerative Dental Products: Science Fiction or Reality"

12:30 to 1:30 p.m. – Lunch with exhibitors

Saturday, Sept. 22, 2012

Afternoon session host: Dr. Scott Ganz 1:30 to 2:30 p.m. – Dr. Alan Fetner: "Subcrestal Implant Placement to Optimize Soft-Tissue Esthetics – Controversy and Practicality"

2:30 to 3:30 p.m. – Dr. Fred Bergmann: "Current Protocol of Bone and Soft-Tissue Management in the Atrophic Alveolar Ridge for the Long-Term Esthetic and Functional Outcome"

3:30 to 4 p.m. – Break with exhibitors 4 to 4:45 p.m. – Dr. Scott Ganz: "A Comparison of Interactive Software Applications in Assessing the Reality of Anatomy: Diagnostics and Implant Planning Accuracy"

4:45 to 5:30 p.m. – Dr. Ady Palti: "Soft-Tissue Management for Esthetic Results with Modified Abutments. A New Concept for the Daily Practice"

5:30 to 6 p.m. – Dr. Mariano Herrero Climent: "Surgical Decision Making in Esthetic Implant Dentistry"

6 to 6:30 p.m. – Dr. Konstantinos Valavanis: "Perimplant Tissue Design: Parameters and Key Factors for Optimum Esthetics"

6:30 p.m. – Closing comments, Drs. Jon Suzuki and John Russo


A large number of sponsored pre-Congress courses will be offered on Thursday morning, Sept. 20.

The event's Gold Sponsors, DENT-SPLY IMPLANTS and MIS, will provide hands-on courses.

Dr. Jin Kim, and his sponsor, DENTSPLY, will wow attendees with his course on "Mastering Clinical Digital Photography," organizers said. Among other things, this course will instruct attendees on mastering the techniques for surgical and cosmetic operative documentation purposes.

MIS's representative, Dr. Amos Yahav, will cover "Bone Augmentation and Ridge Preservation for Implant Placement," utilizing bone-grafting materials and hard-tissue models for hands-on experience.

Silver Sponsors will also conduct precongress courses, starting with Osteogenics and Dr. Michael Pikos, whose top-



Dr. Robert Marx.

ic will be "Extraction Site Management for Implant Reconstruction: Hands-on Workshop." The hands-on segment will include models for socket grafting, connective tissue grafting and free gingival grafting.

Dr. Dennis Smiler and NUBONE will provide a hands-on workshop on "Solving the Challenges of Bone Graft Success: Successful Grafts with Stem Cells, Stemvie Matrix, Growth Factors." Attendees at this course will receive anatomic take-home models, DVD movies of bone morrow aspiration technique and a sterile sample of StemVie Graft Matrix.

Dr. Carl Misch will discuss "Controversies in Implant Number" for BioHorizons. Attendees at this course will learn the guidelines that determine implant number and the treatment planning for multiple missing teeth. Dr. Louie Al-Faraje will focus on the minidental implant phenomenon in his lecture for 3M ESPE on "Small-Diameter Implants for the Modern Implant Practice: Treatment Options and Indication for Fixed and Removable Prostheses."

Dr. Leonard "Lenny" Linkow will provide a historical examination of and a prognosis for the future of the implant field in his course on "Implant Dentistry: What Was, What Is and What Probably Will Be," organizers said. Linkow's course will evaluate where we are today with all materials and techniques, educations processes and programs worldwide.

Drs. Michael Toffler and Barry Zweig and Hiossen will hold a course on "Sinus Augmentation; Crestal and Lateral Approaches; Challenges and Solutions." Objectives of this course include an understanding of new and safer approaches to sinus lifting.

Rounding out this World Congress will be a 2½-day ADIA program for the auxiliary staff members. On Thursday and Friday, the event's main podium will feature Drs. Jon Suzuki, Rick Ferguson, Kathy Ferguson, Carl Misch, Kostas Valavanis and Scott Ganz and Joy Millis, Emily Duross, Seon Jaromillo, Laura Jamison and Lynn Mortilla.

As is customary, the event's last day, Saturday, will be devoted to four simultaneous certification programs for dental hygienists, dental assisting, practice management and implant coordinator training. These courses are always lively and always filled, organizers said, so plan to enroll soon.

For more information on this meeting, visit ICOI's web site at www.icoi.org.

IMPLANT TRIBUNE

PUBLISHER & CHAIRMAN

Torsten Oemus t.oemus@dental-tribune.com

CHIEF OPERATING OFFICER

Eric Seid e.seid@dental-tribune.con

GROUP EDITOR

Robin Goodman r.goodman@dental-tribune.com

EDITOR IN CHIEF IMPLANT TRIBUNE

Sascha A. Jovanovic, DDS, MS sascha@jovanoviconline.com

MANAGING EDITOR IMPLANT TRIBUNE

Sierra Rendon s.rendon@dental-tribune.com

MANAGING EDITOR SHOW DAILIES

Kristine Colker k.colker@dental-tribune.com

MANAGING EDITOR Fred Michmershuizen

Fred Michmershuizen
f.michmershuizen@dental-tribune.com

MANAGING EDITOR

 ${\it Robert Selleck}, {\it r.selleck@dental-tribune.com}$

ACCOUNT MANAGER Humberto Estrada h.estrada@dental-tribune.com

MARKETING MANAGER

Anna Wlodarczyk-Kataoka a.wlodarczyk@dental-tribune.com

MARKETING & SALES ASSISTANT

$Lorrie\ Young\ \textit{l.young@dental-tribune.com}$

C.E. DIRECTOR

C.E. DIRECTOR Christiane Ferret c.ferret@dtstudyclub.com

Dental Tribune America, LLC

116 West 23rd Street, Suite 500 New York, NY 10011 Phone (212) 244-7181 Fax (212) 244-7185

Published by Dental Tribune America © 2012 Dental Tribune America, LLC All rights reserved.

Dental Tribune strives to maintain the utmost accuracy in its news and clinical reports. If you find a factual error or content that requires clarification, please contact Managing Editor Sierra Rendon at s.rendon@dental-tribune.com.

Dental Tribune cannot assume responsibility for the validity of product claims or for typographical errors. The publisher also does not assume responsibility for product names or statements made by advertisers. Opinions expressed by authors are their own and may not reflect those of Dental Tribune America.

EDITORIAL BOARD

Dr. Sascha Jovanovic, Editor in Chief

Dr. Bernard Touati

Dr. Jack T. Krauser Dr. Andre Saadoun

Dr. Gary Henkel Dr. Doug Deporter

Dr. Michael Norton

Dr. Ken Serota Dr. Axel Zoellner

Dr. Glen Liddelow

Dr. Marius Steigmann Dr. Pankaj Singh

Corrections

Implant Tribune strives to maintain the utmost accuracy in its news and clinical reports. If you find a factual error or content that requires clarification, please report the details to Managing Editor Sierra Rendon at s.rendon@dental-tribune.com.

Tell us what you think!

Do you have general comments or criticism you would like to share? Is there a particular topic you would like to see articles about in Implant Tribune? Let us know by e-mailing feedback@dentaltribune.com. We look forward to hearing from you! If you would like to make any change to your subscription (name, address or to opt out) please send us an e-mail at database@dental-tribune.com and be sure to include which publication you are referring to. Also, please note that subscription changes can take up to 6 weeks

SOME IMPLANTS ARE OKAY WITH "ALMOST" COMPATIBLE.



infinity implants are **FULLY-COMPATIBLE**.

Compatible with your

Zimmer Tapered Screw- Vent® or you may **Select** to **Replace** another system.

Compatibility.

Uses the same drills, drivers, and prosthetics.

Confidence.

Knowing your referrals already have the right components.

Cost.

Only \$145 per implant, why pay more?

Visit us at the 2012 Annual AAOMS Meeting • Sept 10-15 • Booth# 1621

a limited time purchase two implants

Mention this advertisement and for Get one FREE*



ACE Surgical Supply Co., Inc. 1034 Pearl Street, Brockton, MA

1.800.441.3100 - acesurgical.com

* Implants must be on the same invoice. Limit of 1 (one) free implant per new user. Zimmer* and Tapered Screw-Vent* are registered trademarks of of Zimmer Dental, USA



THE SYNTHETIC SOLUTION TO BONE REGENERATION



NovaBone® is the only dental bone graft putty that is completely synthetic with excellent and reliable bane formation characteristics. It is indicated primarily for implant related surgeries including but not limited to sinus elevation surgeries, extraction sockets, ridge augmentations, etc. Putty does not require mixing as it is dispensed in a pre-mixed state ready for implantation!

NovaBone Dental Putty is available in multiple delivery mechanisms including syringes, shells & cartridges. The consistency and formulation of the putty is identical in the various delivery systems.



NOVABONE DENTAL PUTTY CARTRIDGE SYSTEM

	NA364U	430.00
В	NA3621 1.0cc Cartridges	410.00
G	NA3600 Cartridge Dispenser each	99.99
	NOVABONE DENTAL PUTTY SYRINGE	
D	NA1610 0.5cc Syringe	\$105.00
	NA1611 1.0cc Syringe	190.00
	NA16121/Pack	335.00
	NOVABONE DENTAL PUTTY CLAM SHELL	
8	NA0610 0.5cc Clam Shell 1/Pack NA0660 0.5cc Clam Shell 6/Pack	\$90.00
	NADAAD 0 Sec Clam Shell 6 /Pack	439 49

NAO6111.0cc Clam Shell

NAO622...... 1.5cc Clam Shell





170.00

391.99

BIOMET 3i marks 25th anniversary



IOMET 3i, a world leader in oral reconstructive devices, is pleased to announce its 25th anniversary.

Founded as Implant Innovations Inc. ("3i") on May 27, 1987, by Dr. Richard Lazzara, a periodontist, and Keith Beaty, an engineer, the company has grown to 1,000 employees with its global headquarters located in Palm Beach Gardens, Fla.

BIOMET 3i is recognized, the company says, for its cutting-edge product innovations in the development of biologically driven implants, winning worldwide acclaim for the microtextured surface of the

OSSEOTITE® Implant, which has more than 15 years of documented research.

More recently, BIOMET 3i introduced a Bone Bonding® NanoTite™ Surface with a complex architecture at the nano-scale, which produces a mechanical interlocking of the newly formed cement line matrix of bone with the implant surface.

BIOMET 3i has also been recognized, the company says, for its contributions to new dental technologies, such as digital dentistry, with the development of its patented BellaTek™ Encode® Impression System. At the core of this system is the BellaTek Encode Healing Abutment, which incorporates special

codes embedded on the occlusal surface that translate the dental implant information needed without the clinician having to make an implant level impression.

In addition, the impression of the BellaTek Encode Healing Abutment can now be taken with an intraoral scanner, allowing for a quicker, more comfortable impression process for the patient.

Superior customer service and supporting continuous learning for dental health care providers have been at the core of the BIOMET 3i business, the company says. This includes the recent launch of the new Institute for Implant and Reconstructive Dentistry (IIRD®), a state-of-the-art learning facility located in Palm Beach Gardens, Fla., with affiliated locations in Mexico and Italy that combines leading-edge technology with evidence-based dentistry.

BIOMET 3i has been a leader in the dental industry for 25 years through continuous innovation, education, new market expansion and long-standing relationships with global dental schools and societies. BIOMET 3i will continue to focus on treatment solutions that help to optimize dental care for patients, continuing to make implant dentistry a more widely-accepted form of treatment. More specifically,

BIOMET 3i will continue to focus on sustainable esthetics, accelerated treatment times, digitally driven patient and practice management and comprehensive tissue management.


"My dream to better the lives of patients through scientific, evidence-based research has now been fully realized. At BIOMET 3i, our primary goal is to provide clinicians and their patients the simplest, most esthetic outcomes. I couldn't be more proud of what we've accomplished throughout the past 25 years," Lazzara said.

BIOMET 3i will be celebrating this milestone at key events throughout

"It's a pleasure to continue Dr. Lazarra's vision," President Maggie Anderson said. "The strategies and mission of the founders continue to resonate in everything that we do. We look forward to another 25 years of successful innovations."

About BIOMET 3i

BIOMET 3i is a leading manufacturer of dental implants, abutments and related products. Since its inception in 1987, BIOMET 3i has been on the forefront in developing, manufacturing and distributing oral reconstructive products, including dental implant components and bone and tissue regenerative materials. The company also provides educational programs and seminars for dental professionals around the world. BIOMET 3i is based in Palm Beach Gardens, Fla., with operations throughout North America, Latin America, Europe and Asia-Pacific. For more information about BIOMET 3i, visit www.biomet3i.com or contact the company at (800) 342-5454; outside the United States, dial (561) 776-6700.





Tired of Price Increases on Over-Priced Implants?

It's Time for a Reality Check. Choose Implant Direct for... Innovative Products. Great Value. Highest Customer Satisfaction¹

Legacy™3 Implant

All-in-1 Packaging includes implant, abutment, transfer, cover screw & healing collar \$175 vs \$6212 from Zimmer Dental





SwishPlant™ Implant

All-in-1 Packaging includes implant, straight abutment/transfer, cover screw & healing collar \$200 vs \$7052 from Straumann®





ReActive™ Implant

All-in-1 Packaging Includes Implant, abutment, transfer & cover screw 5200 vs \$6942 from Nobel Biocare™









Implant Direct's New Las Vegas Training Center

Implant Direct offers an extensive list of educational opportunities at its Las Vegas Training Center with computers at each desk for Image Guided Surgical Training, models/mannequins for hands-on training and a four chair dental office. for live surgical demonstrations.

Debut Courses: July 20-22 | September 13-15 | Nov 30-Dec 2 For information on courses and dates, both in Las Vegas and throughout the US, visit Implant Direct's website or use your smart phone to link directly to our Educational Section.



EARN 2 CE CREDITS FREE: View Online Lecture with 3D Graphic Videos & Answer 13 Test Questions





The Changing Reality of Implant Dentistry

Presented by Dr. Gerald Niznick Technological advances and economic factors have shifted the implant industry toward affordable care.

word ligarise removal or all states. It is the empoundably of each participant to vivily the commi

All trademarks are property of their respective compar

Settifund among Current and Europe Uses, by Company 47(-02/1) Millerson Research George A Decision Research, Inc. Corramy,

Price companions based upon LII but prices of comparable trem; as of helicuse 2012.

Compatibility claims Based upon Streamine's Tissue level implaints. in and conflicen poply. Vair www.implantillectwarranty.com for details

System Variation: 3.3 mmD & 5.3 mmD Swishiftus are supered; 3.3 mmD also live Swishiftans threads

Comparison based upon Straumann's CARES Custom Zirconia Abutment, Price yama shiperding poon the Informacy

Live simplical discovered attents over available at all improves

Winner yo. al., Int. J. Clay! Abbasilischecus proplectes 2006-20: 877-886.

Nuar be a lisu-mus i urrosse. Limii ose offin prograntico dicrim, mura affice, ijmug prantie er parmenhiji. Turno said confitions apply

SwishPlus™



100% Surgical and Prosthetic Compatibility with Straumann® Implants³



SwishPlus Advantages5:

Internal Octagon (Niznick US Pat. #4,960,381 Licensed to Straumann)

Prosthetic compatibility with Straumann's Tissue-Level implants (Standard, Standard Plus and Tapered Effect) Internal square broached in flats of octagon for fixture-mount engagement (Pat. Pend.)

- Only 1mm of 2mm neck remains smooth for bone preservation6 with deeper placement
- Micro-grooves for improved tissue attachment & increased surface area
- 8 Progressively-deeper threads for increased initial stability and surface area
- Vertical self-tapping grooves for ease of insertion and increased initial stability
- Tapered apical end to initiate self-tapping insertion
- 6 Carrier demarcations align with flats of octagon for use with indexed Swish abutments
- Frictional carrier engages internal square, eliminating need for counter torque on removal



Carrier

Compatible with Straumann tool & standard ratchet



Nobel Biocare's implant manufacturing facility featured on 'How It's Made'

On July 12, The Science Channel aired a segment on how Nobel Biocare dental implants are manufactured.

The top-rated show "How It's Made" has also featured Nobel Biocare manufacturing before in 2010, when they visited the NobelProcera™ manufacturing facility in Mahwah, N.J., to find out how a dental crown is made.

For this episode, the production team traveled to Yorba Linda, Calif., to see how a titanium rod goes through the manufacturing process to become a dental im-

plant. The show airs on the Discovery Networks in 180 countries and in 13 languages.

Nobel Biocare (NOBN, SIX Swiss Exchange) is a world leader in innovative restorative and esthetic dental solutions. As a complete solutions provider, Nobel Biocare offers a comprehensive range of solutions from tooth to root, for single tooth to fully edentulous indications, the company said.

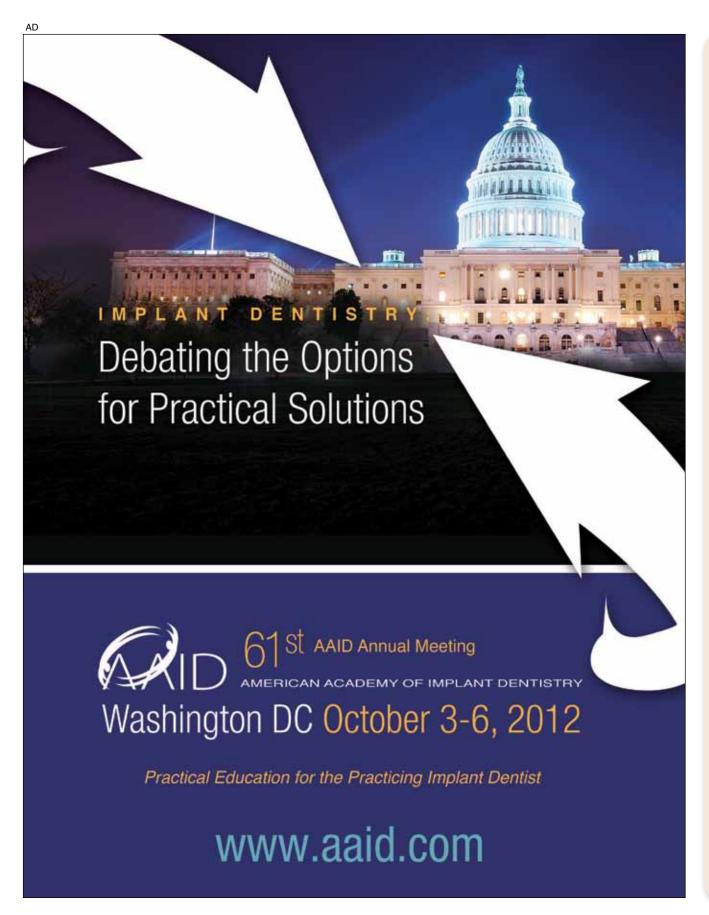
The solutions portfolio covers dental implants (including the key brands NobelActive™, Brånemark System® and NobelActive™, Brånemark System® and NobelActive™,

belReplace®), individualized prosthetics and equipment (NobelProcera™ guided surgery solutions and biomaterials). Nobel Biocare has more than 2,400 employees and recorded revenue of EUR 569.2 million in 2011. The company is headquartered in Zurich, Switzerland. Production takes place at seven sites located in Canada, Israel, Japan, Sweden and the United States. Nobel Biocare also has 34 direct sales organizations.

(Source: Nobel Biocare)



Nobel Biocare is featured on a July episode of 'How It's Made.' Photo/Discovery Channel



AIC Seminars recognized by the ICOI

HIOSSEN's AIC courses receive approval and support from the International Congress of Oral Implantologists to provide high-quality implant education

The International Congress of Oral Implantologists (ICOI) and HIOSSEN's Advanced Dental Implant Research and Education Center (AIC) Seminars have joined in their efforts to provide the highest quality implant education to dentists everywhere to best service their patients.

HIOSSEN's AIC Seminars has submitted curricula for its basic, intermediate and advanced courses to ICOI for approval.

According to ICOI, clinicians who successfully complete HIOSSEN's continuing education courses may submit the C.E. units to ICOI as a step toward qualifying for their advanced credentials for ICOI fellowship, mastership or diplomate.

AIC Seminars' aim is to aid dental providers in educating their patients about the option of implants and to better the clinician's knowledge and skill level in practical clinical information and techniques of implant surgery. AIC offers different levels of courses so that there is always a course fit for any dentist. Since 2006, AIC has strived to cover all topics of implantology and patient/dentist solutions that will benefit the givers and receivers of implants.

For more information, please send any inquiries to *master@hiossen.com*.



Hands-On Advanced Surgical Cadaver Course

KEY AREAS OF EMPHASIS:

- · Comprehensive soft tissue grafting procedures and suturing techniques
- · Localized ridge augmentation
- · Immediate implant loading
- · Sinus lift procedures
- Block grafting procedures







UPCOMING COURSES:





AUGUST 27-28, 2012 ZI East, Parsippany, New Jersey Presenters: Dr. Edgar El Chaar | Dr. John Minichetti





SEPTEMBER 17-18, 2012 ZI East, Parsippany, New Jersey Presenters: Dr. Salvadore Nares | Dr. Glenn Reside





SEPTEMBER 24-25, 2012 Florida Hospital Nicholson Center, Orlando, Florida

OCTOBER 29-30, 2012 ZI East, Parsippany, New Jersey

Presenters: Dr. Monish Bhola Dr. Kanyon Keeney

FOR ADDITIONAL INFORMATION AND TO REGISTER CONTACT: Mary Carr: (973) 576-0032 x 28172 | mary.carr@zimmer.com Janet Carr: (760) 918-3362 | janet.carr@zimmer.com



ADA C.E.R.P® Continuing Education

ADA CTRP is a seed to of the Assemble Dental Association to assert dental professionable in Identifying quality providers of continuing dental education. ADA CTRP once not approve or endorse individual courses or immunates, nor does it imply acceptance of credit hours by boosts of dentatry. PrintWell designates this activity for 16 hours of community education.

Tuition: \$3,000 per participant. REBATE PACKAGES AVAILABLE.

